

CLEAN POWER SUPPLY

- Input/output waveform display
   Output power meter
   Input/output voltage meter
   Input/output distortion meter
   Massive output capacity
   0.08% total harmonic distortion waveform shaping
   High-grade output voltage correction
   Numerous output terminals
   High-sensitivity protection circuitry
   Large high-efficiency toroidal transformer
   Large filtering capacitors





# A clean power source with revolutionary waveform shaping technology

The power supply delivers the energy your audio equipment uses for music playback. Accuphase's Clean Power Supply components provide a power source with minimum noise and distortion by utilizing a groundbreaking waveform shaping technology that compares the power supply's waveform to a reference waveform, then supplements insufficiencies and removes any excess misshaping. The results of waveform shaping are then observable in a new waveform display. The PS-1250 delivers impressive improvements in audio quality, making it an essential supplement to fine audio equipment.

# Groundbreaking technology

### ■ Clean output waveforms

Figure 1 shows the waveform for power and its harmonics supplied in a typical home. These typical power supply waveforms are distorted and contain unwanted harmonics. When these harmonics find their way into the audio equipment, they interfere with the audio signals and degrade the sound quality. Figure 2 shows the output waveform from the PS-1250 and its harmonics. Third-order harmonics have been reduced from  $-40~\mathrm{dB}$  to  $-80~\mathrm{dB}$ . This is how the PS-1250 significantly reduces harmonics in the output sine waves and minimize distortion.

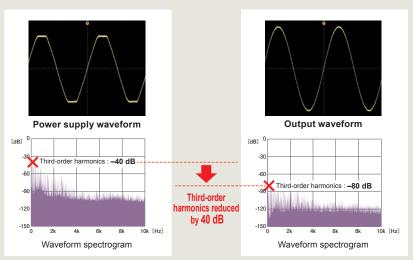


Fig. 1: Power supply in a typical home

Fig. 2: PS-1250 output

# Compensation waveform Output waveform Output waveform Output waveform Output waveform Output waveform Observed to the compensation waveform Output waveform Output waveform Output waveform Observed to the compensation waveform Output waveform Output waveform Output waveform Observed to the compensation waveform Output waveform

The PS-1250 creates an ideal waveform sine wave before a signal is received (reference waveform). It then produces a sine wave of the input waveform by comparing it to this reference waveform and compensating any insufficiencies while also removing any excess impurities.

### ■ Three stages of noise elimination

The PS-1250 features three stages of noise elimination. In the first stage, a line filter removes noise components from digital devices and other similar equipment. The second stage involves a shielded toroidal power transformer, which eliminates common mode noise. The third stage consists of a waveform correction amp, which uses waveform shaping to generate an extremely clean power supply.

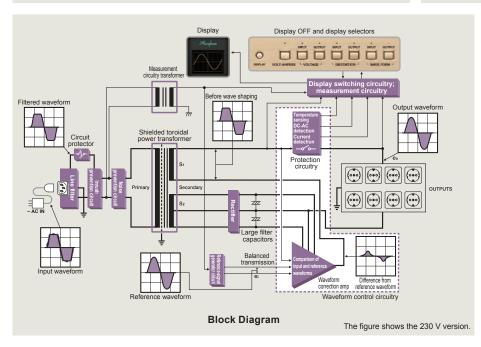


### ■ Reference waveform generator

Shaping the ideal waveform requires a highly accurate reference waveform. The PS-1250 detects the zero-cross point in the power supply to generate a square waveform, which is then sent through a two-stage

band pass filter and a six-stage band elimination filter to generate a highly precise reference waveform free from harmonics.







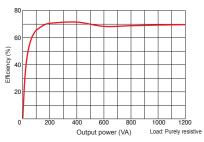
The photograph shows the 230 V version.

# Advanced features

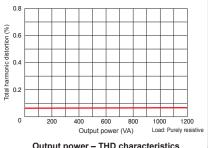
- ■ Input/output voltage meter ······2 ■ Input/output distortion meter ···········③
- Input/output waveform display ···········④
- Massive output capacity
- 0.08% total harmonic distortion waveform shaping
- Output voltage correction
- Multiple output terminals
- High-sensitivity protection circuitry
- Large high-efficiency shielded toroidal power transformer
- Large filtering capacitors

### ■ Waveform shaping to achieve high efficiency and low noise


Waveforms are shaped as pure AC with no conversion to DC, which helps improve efficiency. And because the PS-1250 does not rely on oscillators, the risk of generating high-frequency noise has been eliminated.



Output power/efficiency characteristics

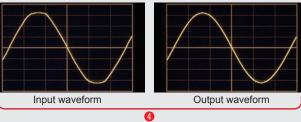


Output power - THD characteristics











3 Input/output distortion (%)

The display can show the following attributes.

- Output power (VA)
- 2 Input/output voltage (V)
- 3 Input/output distortion (%)
- Input/output waveform

The input/output waveform display shows the input power supply and output power supply waveforms.

The photograph shows the 230 V version.



### ■ Robust power supply stage

The PS-1250 features a strong power supply consisting of a large shielded toroidal power transformer and two large filtering capacitors (48,000 µF/100 V).



Shielded toroidal power transformer



Filtering capacitors


### ■ Elegant appearance

The aluminum side panels are finished to a high gloss and perfectly complement the champagne-colored front panel to create an exquisite look that will blend in seamlessly with any audio system.



### **■** Multiple output terminals

The PS-1250 is equipped with multiple output terminals to accommodate numerous audio equipment components.



### Compatible equipment

Though power consumption for electrical equipment is shown in watts (W), the VA (volt-ampere) of the system components is used to determine which units can be connected with the PS-1250. The VA/W ratio is different for each piece of electrical equipment, but the VA value is generally 1.2-1.8 times the W value.

How to check

- Switch the display mode to the VOLT-AMPERE display and connect the equipment, making sure the total is less than 900 VA.
- The LED on the display selector will blink if the total exceeds 1,200 VA. Disconnect any equipment until the light turns steady.
- Since the VA level of integrated amplifiers and power amplifiers depends on the volume level, keep VA below 900 VA at maximum volume levels.


# Rear Panel (The photograph shows the 230 V version.) **Front Panel** Output power (VA) Fight AC Input/output voltage (V) Display Input/output distortion (%) Input/output waveform

Display

OFF switch

Display

selector buttons



### PS-1250 Guaranteed Specifications

Rated Output Capacity	900 VA (continuous)	
Rated Output Voltage	AC 120 V ±1.5 V	AC 230 V ±3.0 V
Rated Output Current	7.5 A	3.9 A
Output Frequency	50 Hz or 60 Hz (identical to input frequency)	
Output Waveform THD	0.08% or less	
Rated Input Voltage	AC 120 V ±10%	AC 230 V ±10%
Input Frequency	50 Hz or 60 Hz	
No-load Power Consumption	37 W	55 W
Cooling Principle	Natural air cooling	

Display	VOLT-AMPERE	0–1,200 VA	
	VOLTAGE INPUT / OUTPUT (green zone range)	AC 120 V ±10%	AC 230 V ±10%
	DISTORTION INPUT / OUTPUT	0~6%	
	WAVE FORM INPUT / OUTPUT	-	
Maximum Dimensions		Width 465 mm (18.3") × Height 243 mm (9.6") × Depth 499 mm (19.6")	
Mass	Net	42.1 kg (92.8 lbs.)	41.3 kg (91.1 lbs.)
	In shipping carton	51 kg (113 lbs.)	51 kg (113 lbs.)

The usable power supply

voltage is indicated here.

🖈 The 230 V AC and 120 V AC versions of the PS-1250 differ regarding meter voltage indication, AC output connector shape, supplied power cord, etc. Make sure that you have the correct version.



- \* The PS-1250 is available in 230 V AC and 120 V AC versions. The actual allowable voltage is indicated next to the AC power connectors on the rear panel. Be sure to check this indication before using the PS-1250.
- \* This product can be used only on a regular household AC circuit rated for 230 V or 120 V AC, 50/60 Hz. Using the product with portable AC generators, airplane or ship power generators or other types of power sources is not possible.
- \* This product is designed to improve the quality of AC power supplied to audio or video components. Do not use it to power industrial type equipment or common household electrical appliances. \* Do not use this unit for powering equipment where failure incurs a risk of injury or fatal accidents (medical equipment, aviation equipment, traffic control equipment, traffic control equipment, safety devices, etc.). Accuphase will not be liable for any problem occurring due to use of the PS-1250 with the above type of equipment.

Supplied accessory AC power cord

Power switch



AC power supply connector★